

One-stop solution for investing in China

UBS (Lux) Key Selection SICAV – China Allocation Opportunity (USD)







For more information about the awards mentioned, please visit the award page of our website.

Important information

- 1. Under normal circumstances, the Fund, UBS (Lux) Key Selection SICAV China Allocation Opportunity (USD) ("**UBS China Allocation Opportunity Fund**"), expects to invest up to 65% of its net asset value in equities and equity rights and up to 65% of its net asset value in bonds and claims (i.e. secured obligations such as bank loans and other debt instruments) of companies domiciled or chiefly active in China. The Fund may also invest up to 65% of its net asset value in securities traded on the onshore China securities market. These include Chinese A shares ("A shares") as well as RMB-denominated fixed-income instruments traded on the Chinese interbank bond market ("CIBM") or the exchange-traded bond market ("Chinese onshore bonds"). The Fund may invest up to 100% of its net asset value in equities and bonds issued or traded offshore outside the PRC.
- 2. The Fund's investments may be subject to risks associated with the asset allocation strategy, liquidity, China (such as tax, RMB currency and foreign exchange, and RQFII), equities (including A shares and Stock Connect), fixed income (such as high yield bonds, credit rating and downgrading, and counterparty), fund of funds, securities lending, and repurchase and reverse repurchase agreements.
- 3. The Fund may have concentrated exposure to China. The value of investments in China may be more volatile and unstable than those in more developed markets, and more susceptible to market volatility, settlement difficulties, adverse economic, political, policy, foreign exchange, liquidity, tax, legal or regulatory events affecting China.
- 4. The Fund may invest up to 65% of its net asset value in high yield bonds and claims with a rating of BBB (Standard & Poor's) or lower, a comparable rating from another internationally recognized rating agency or a comparable internal LIBS rating
- 5. The Fund is also subject to risks associated with debt instruments with loss-absorption features. Such instruments are subject to greater risks when compared to traditional debt instruments as such instruments are typically subject to the risk of being written down or converted to ordinary shares upon the occurrence of pre-defined trigger event(s) which are likely to be outside of the issuer's control. Such trigger events are complex and difficult to predict and may result in a significant or total reduction in the value of such instruments.
- 6. The Fund may use financial derivative instruments for investment management and hedging purposes. The Fund's net derivative exposure may be up to 50% of its net asset value. The use of financial derivative instruments may become ineffective and/or cause the Fund to suffer significant losses.
- 7. In respect of share classes with "-mdist" in their name, distributions may be paid from capital or effectively out of capital which may result in an immediate reduction of the net asset value per share. This amounts to a withdrawal of part of an investor's original investment or from any capital gains attributable to that original investment.
- 8. The fixed rate distribution share classes (i.e. share classes with a fixed percentage in their name) continue to distribute in periods that the Fund has negative return / is making losses, which further reduces the net asset value of the Fund.
- 9. This investment may involve risks that could result in loss of part or entire amount of investors' investment.
- 10. Investors should not invest in the Fund solely based on this document and should read the relevant Hong Kong offering documents for further details including risk factors.
- 11. Investors are responsible for their investment decisions and should seek independent financial and professional advice if required.

Why invest in China?

Global investors remain underinvested in China

China is a huge part of the world economy but plays a small part in global indices.



- 1 Global GDP for 2021, source: IMF, World Economic Outlook (April 2023)
- 2 Source: MSCI, Bloomberg, UBS Asset Management, as of 31 March 2023.

Why can a multi-asset approach capture China's growth story?

China is complex with numerous opportunities

A multi asset portfolio can navigate through market cycles and capture opportunities in different asset classes.

	Calendar year performance (%)								
2013	2014	2015	2016	2017	2018	2019	2020	2021	2022
7.1	46.5	10.8	10.2	54.1	3.5	37.5	40.0	8.4	-5.2
3.6	9.2	7.1	4.4	20.3	0.5	23.5	29.5	4.0	-8.3
1.3	8.0	3.9	0.9	6.8	-4.0	13.4	9.8	-0.1	-20.6
0.8	8.0	3.1	-5.2	6.2	-18.9	9.5	7.5	-21.7	-21.9
-3.8	4.3	-7.8	-19.1	4.7	-33.0	3.4	5.7	-25.0	-27.2
 JACI China IG Bloomberg Barclays China Aggregate (RMB onshore bonds) JACI China HY MSCI A shares (onshore China equities) 									

Source: Bloomberg, data as of 31 December 2022. Table shows the total returns in percentage terms. MSCI China Index, MSCI China A Shares Index, JACI China Index, returns are measured in USD. Bloomberg Barclays China Aggregate Total Return Index in USD unhedged. Past performance is not indicative of future results.

Why invest in UBS China Allocation Opportunity Fund?

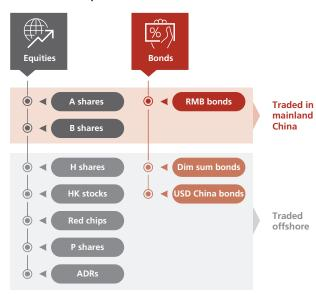
1. One-stop shop for investing in China


A unique multi-asset China fund that balances between asset classes and onshore as well as offshore assets.

2. Actively managed portfolio aims for maximum diversity

Five levers to steer asset allocation to serve as a diversifier to achieve a strong risk-adjusted return profile.

All of China - captured





Fund overview



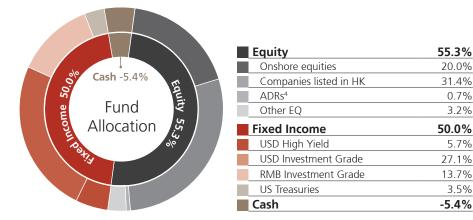
Average credit rating³





Modified duration³

3.6 yrs



Source: UBS Asset Management, data as of 29 February 2024. Charts may not add up to 100% due to rounding.

3 Applied to fixed income sleeve only. The breakdown excludes funds, ETFs, derivatives and cash holdings. 4 ADR: American depositary receipt.

Equity exposure (55.3%)

Equity exposure (55.5 %)				
Sector breakdown⁵	Fund (%)			
Communication Services ⁶	23.6			
Financials	15.4			
Consumer Discretionary	14.7			
Consumer Staples	14.2			
Information Technology	11.7			
Health Care	5.8			
Industrials	4.8			
Real Estate	3.1			
Materials	2.9			
Energy	2.4			
Utilities	1.4			

Top 5 Stock holdings ⁸	Fund (%)
Kweichow Moutai Co Ltd	4.8
NetEase Inc	4.3
Tencent Holdings Ltd	4.3
China Mobile Ltd	2.3
Alibaba Group Holding Ltd	1.6

Fixed Income exposure (50.0%)

Industry breakdown ⁷	Fund (%)
Financial	29.8
Quasi-Sovereign	27.9
Sovereign	14.6
Real Estate	10.2
Technology, Media and Telecom	7.5
Consumer	2.1
Utilities	2.0
Diversified	1.8
Oil & Gas	■ 1.7
Industrial	1.1
Infrastructure	0.8
Transport	0.5

Top 5 Bond holdings ⁸	Fund (%)
US Treasury 4.25% 02/28/2031	3.6
The China Development Bank 2.59% 03/17/2025	1.2
The Export-Import Bank of China 2.87% 02/06/2028	1.0
The Export-Import Bank of China 3.625% 07/31/2024	0.9
The Export-Import Bank of China 2.82% 06/17/2027	0.7

Source: UBS Asset Management, data as of 29 February 2024. This information should not be considered as recommendation to buy or sell any security. The portfolio is actively managed, thus the allocations and positionings can be changed any time at UBS's/ the portfolio manager's sole discretion.

5 Excludes Others. 6 The sector has been renamed from Telecommunication Services to Communication Services in the MSCI Equity Indexes as part of the November 2018 Semi-Annual Index. 7 The breakdown excludes funds, ETFs, derivatives and cash holdings.

8 Include lookthrough of ETFs and futures.

Risk-adjusted performance

Accumulative performance since fund inception (rebased to 100)



Performance (in USD, %, net of fees)	Cumulative returns
YTD ⁹	0.14
1 year	-10.73
3 years	-48.07
5 years	-29.50

Source: UBS Asset Management, Morningstar. Data as of 29 February 2024. **Past performance is not indicative of future results.** Performance is calculated on NAV to NAV basis, with dividend reinvested, based on P-acc (USD). Performance shown is net of fees. UBS (Lux) Key Selection SICAV – China Allocation Opportunity (USD) fund inception date: 8 June 2015. Annual performance of UBS (Lux) Key Selection SICAV – China Allocation Opportunity (USD) P-acc: 2016 (2.05%), 2017 (25.84%), 2018 (-10.70%), 2019 (27.00%), 2020 (16.00%), 2021 (-20.42%), 2022 (-25.06%), 2023 (-9.49%).

9 YTD: Year-to-date (since beginning of the year).

Fund information	
Fund name	UBS (Lux) Key Selection SICAV – China Allocation Opportunity (USD)
Fund inception date	8 June 2015
Base currency	USD
Total fund assets	USD 0.970 billion (as of 29 February 2024)
Management fee	1.44% p.a.; hedged share classes: 1.48% p.a.
Dealing	Daily

Available share classes	ISIN	Distribution Yield	Subscription Fee
(USD) P-acc	LU1226287529	Distribution reinvested	Up to 4%
(USD) P-mdist ^{11,12}	LU1226287875	6.0%	
(USD) P-6%-mdist ^{11,12}	LU1226288253	6.0%	- - - Up to 5% ¹⁰
(USD) (AUD hedged) P-mdist ^{11,12}	LU2092904486	4.7%	
(USD) (AUD hedged) P-6%-mdist ^{11,12}	LU1269690746	6.0%	
(USD) (HKD) P-mdist ^{11,12}	LU1951186391	6.0%	
(USD) (HKD) P-6%-mdist ^{11,12}	LU1226288170	6.0%	
(USD) (RMB hedged) P-6%-mdist ^{11,12}	LU1226287958	6.0%	
(USD) (SGD hedged) P-mdist ^{11,12}	LU1226287792	4.4%	

Source: UBS Asset Management. Above numbers may be subject to rounding.

- 10 Hong Kong distributors will currently only charge up to 5% of the subscription amount. However, investors should note that a maximum of up to 6% of the subscription amount may be charged upon giving 1 month's prior notice to affected investors.
- 11 The share classes with "-mdist" aim to pay dividends on a monthly basis. **Dividend is not guaranteed. Dividend may be paid out of capital.** Share classes with "-mdist" in their name may also make distributions out of capital and realized capital gains, at the discretion of the Management Company, or pay distributions out of gross income while charging/paying all or part of the fund's fees and expenses to/out of the capital of the relevant fund, resulting in an increase in distributable income for the payment of distributions by the fund and therefore, the fund may effectively pay distributions out of capital. Any distributions involving payment of dividends out of the fund's capital or payment of dividends effectively out of the fund's capital (as the case may be) may result in an immediate reduction of the next asset value per share/unit.
- 12 A positive distribution yield does not imply a positive return. Distribution yield = (Dividend per unit on last record date x 12 /Previous month-end NAV) x 100. The distribution yields shown here are for reference only. These share classes continue to distribute in periods that the Fund has negative return/is making losses which further reduces the NAV of the Fund. In extreme circumstances, investors may not be able to get back the original investment amount. Constant distributing share classes must not be seen as alternative to savings account or fixed-interest paying investment.

Follow us on WeChat and LinkedIn for more insights





WeChat

LinkedIn

Visit www.ubs.com/am-hk

Investment involves risks, and past performance figures shown are not indicative of future performance. The value of the funds and income from them can go up as well as down and consequently you may not get back the amount originally invested. Investors please refer to the offering document for further details including the risk factors.

The investment returns of some of our range of funds are denominated in currency other than USD/HKD. US/HK Dollar-based investors are therefore exposed to fluctuations in the US/HK dollar/ foreign currency exchange rate.

Units of UBS funds mentioned in this publication may not be offered, sold or delivered in the USA.

The document has not been reviewed by the Securities and Futures Commission in Hong Kong. The document is issued by UBS Asset Management (Hong Kong) Limited.

A number of comments in this document are based on current expectations and are considered "forward-looking statements". Actual future results may prove to be different from expectations and any unforeseen risk or event may arise in the future. The opinions expressed are a reflection of UBS Asset Management's judgment at the time this document is compiled and any obligation to update or alter forward-looking statements as a result of new information, future events, or otherwise is disclaimed.

You are advised to exercise caution in relation to this document. The information in this document does not constitute advice and does not take into consideration your investment objectives, legal, financial or tax situation or particular needs in any other respect. Investors should be aware that past performance of investment is not necessarily indicative of future performance. Potential for profit is accompanied by possibility of loss. If you are in any doubt about any of the contents of this document, you should obtain independent professional advice.

Source for all data and charts (if not indicated otherwise): UBS Asset Management.

© Copyright UBS 2024. The key symbol and UBS are among the registered and unregistered trademarks of UBS. All rights reserved.

